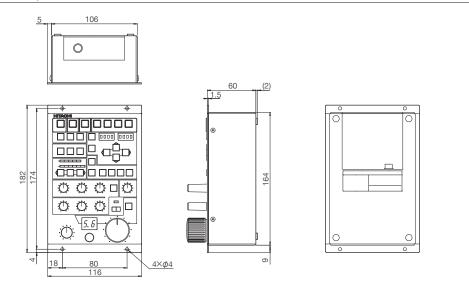
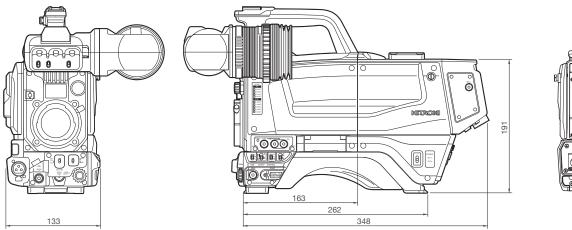

### **RU-1000VR Remote Control Unit**

Dimensions	"VR" Knob version : 116 (W) x 182 (D) x 60 (H) mm
Mass	0.6Kg. 1.2lbs.
Power input	+12VDC
Operational temperature	0°C to 40°C, 32°F to 104°F



### DIMENSIONS (Z-HD5000)





### These Specifications are subject to change without notice.

### **CAUTION :** To ensure safe operation, please read the instruction manual before using this product.

### <sup>(©</sup>Hitachi Kokusai Electric Inc.

URL : https://www.hitachi-kokusai.co.jp/global/en/index.html 32, Miyuki-cho, kodaira-shi, Tokyo 187-8511, Japan Phone: +81-50-3383-3432, Fax: +81-42-322-3303

Hitachi Kokusai Electric Asia (Singapore) Pte. Ltd. URL: http://www.hitachi-kokusai.com.sg/

7 Tampines Grande, #02-02A Hitachi Square, Singapore 528736 Phone : +65-(0)6212-1945, Fax : +65-(0)6231-2429

#### Hitachi Kokusai Electric America, Ltd. UBL: http://www.hitachikokusai.us/

Headquarters 104 Feeding Hills Road Southwick, MA 01077, U.S.A. Toll Free : +1 (833) 227-1658. Phone: +1 (669) 207-5038

West Office 11258 Monarch Street, Unit H Garden Grove, CA 92841, U.S.A. West Sales Phone : +1 (516) 682-4448

Phone : +1 (516) 682-4445 East Sales Phone : +1 (516) 682-4450 Midwest Sales Phone : +1 (516) 682-4453 South Sales Canada / Latin Sales Phone : +1 (516) 682-4408

#### Hitachi Kokusai Electric Europe GmbH

URL : http://www.hitachi-keu.com/ Frankfurt Head Office

Siemensstr. 9, D-63263 Neu-Isenburg, Germany Phone: +49 (0) 6102-8332-0, Fax: +49 (0) 6102-202616 London Office

Orion House, Bessemer Road, Welwyn Garden City, Herts, AL7 1HH. UK Phone : +44 (0) 7808 330195

Hitachi Kokusai Linear Equipamentos Eletrônicos S/A

URL : http://www.hitachi-linear.com.br/ Rodovia BR 459, No121-A, Km 121 - Bairro Corrego Raso, Santa Rita do Sapucai, 37540-000, MG - Brazil Phone : +55 (35) 3473-3473, Fax : +55 (35) 3473-3474

## Hitachi Kokusai Electric

## **Professional HDTV Camera System Z-HD5000**





# Hitachi Z-HD5000 Multi-application HDTV Studio and Field Production Camera



### Premier user of 14-bit analog-to-digital conversion

Hitachi cameras were the first on the market to recognize and implement 14-bit analog-to-digital conversion. The Z-HD5000 takes full advantage of the increased dynamic range output of the NEW imagers by using 3 (Red, Green, Blue channel) 14-bit analog-to-digital converters. These high speed ADCs are the bridge between the serial output of the CCDs and the advanced Hitachi processor. They assure that every nuance of the image captured and, converted to electrical energy by the sensors is interpreted in the digital domain resulting in faithful image reproduction.

### Hitachi's advanced digital signal processing

Each essential part of the Hitachi Z-HD5000 camera system has its own DSP processor. Different DSP ICs are used independently for the HDTV camera head processing, the transmission system and the Camera Control Unit (CCU) processing. The new, power-efficient Digital Signal Processor LSI's are designed under the 65nm rule with dynamic processing capability in excess of 30-bits per pixel, per RGB channel. Hitachi's DSP processors are designed for and, can adopt to progressive readout HDTV sensors. The processing dynamic headroom of the Z-HD5000 in theory (14-bit), allow for signals in excess of 58dB to be faithfully reproduced. Additional digital encoding at the camera head and CCU provides low interference and high signal integrity for both digital and analog outputs.

An outstanding overall signal-to-noise ratio specification of 58dB is achieved by use of our own low-noise circuit technology. The standard sensitivity is rated at F10 with 2000 lx.

Even at high gain, clear images are obtained with little noise.

### **Digital signal transmission via Hybrid Fiber Optical Cable**

The Z-HD5000 camera system utilizes industry standard Hybrid Fiber-optic cable connectors made of high-strength stainless steel to insure durability and reliable performance under the most demanding TV Studio and Field production circumstances. All command audio and video signals to and from the camera are digitally transmitted hence, totally immune to EMI/ RFI interference. Camera power and cable condition supervision are also performed when using the Hybrid Fiber-Optic Cable (HFOC). Full Auxiliary (up to 4 analog or digital, HD or SD) video return and individual Teleprompter facilities are also available with the Z-HD5000 transmission system. The maximum HFOC length with applied camera power and fully operational facilities is ,3000 meters\* (9,840 feet\*).

Unique to cameras in the Z-HD5000' s price range are optical power meters at the camera head (via engineering menu) and on the front of the CU-HD5000 camera control unit. These meters indicate the optical condition of both the receive and, transmit signals independently to accurately depict the proximity to the "digital cliff", maximum cable distance or provide basic HFOC diagnostics in the field

\*HFOC distance with applied CCU power differs depending on the system configuration.

It is dependant on the type of lens used, viewfinder, studio Adaptor, teleprompter and other accessories that may be connected and thereby consuming power otherwise available for the camera head.



### Superb High Definition picture reproduction & enhancement tools

#### Luminance response tools **Black stretch**

The Z-HD5000's Black stretch function allows for better reproduction of dark or underexposed areas by evenly raising the luminance response without changing the pedestal or white clip/ knee settings. It is especially useful in high contrast image venues, outdoors or sports production.

#### Ultra-Gamma

A new and useful function implemented in the Z-HD5000 is the Ultra-Gamma function. It dramatically increases the exposure latitude of the camera in shooting conditions where lighting and scenery vary widely in intensity. Seven different ultra-gamma responses are pre-programmed to suit just about every possible adverse shooting condition.

### **Color reproduction excellence**

#### Skin-tone masking

The Skin-tone masking function provides "fine Painting" (hue and saturation) of Skin tones without affecting other colors in the scene. This functions additional and independently from the linear and 12-vector-masking functions thereby adding an additional color-correction (Triple-masking) Channel to the overall image color control





maskina OF

Skin tone masking ON (Simulated image

### **Chroma Saturation**

In addition to the extensive colorimetry controls offered in the Z-HD5000, the overall color saturation can be varied to achieve "dramatic" or artistic "effects"



#### **Knee Saturation**

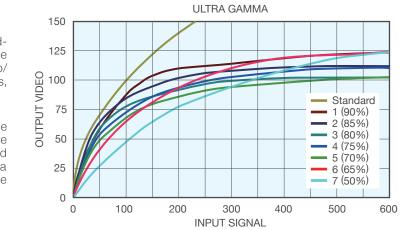
The Knee Saturation function dynamically restores color saturation to scene highlights above the Knee point. Color-saturated highlights lost in overexposed scenes are now visible. This function provides excellent results in ; for example when imaging : high-contrast, sunny outdoor scenes, fireworks, concerts, theatre stage lighting, and colored night scenes.





Knee Saturation ON (Simulated image

### **Professional HD Camera System Z-HD5000**



### **Picture sharpness enhancement**

### **Skin-tone Detail**

The Skin-tone Detail functions allow a flesh color-based softening of the image to achieve the impression of more youthful TV personalities. 2 individual memories exist as well as a function to automatically detect the hue, saturation and luminance of the Skin-tone to be affected. This function is not limited to Skin-tones only; it can increase or decrease the sharpness of any pair of colors in the image.



Skin-tone Detail ON (Simulated image



The High-chroma detail adjustments allow precise control of the detail level in highly color-saturated portions of the picture such as the petals of a rose or a colorful fabric.



High-chroma detail OFF



High-chroma detail ON (Simulated image



## ACCESSORIES

### Flexible Choice of Camera Control Units

Two models of Camera Control Units are offered for the Z-HD5000 camera system. The CU-HD1000 and the CU-HD500 CCUs both serve applications for Studio and Field production.

The CU-HD1000 offers the ability of 50/60Hz line power switching, it is compliant with RoHS/ WEEE directives\* and as a standard function, the ability to output 1080i (50/59.94) or 720p (50/59.94) (CU-HD1000). Its reduced size (half-rack width/ 3RU' s high), weight (7Kg approx.) and improved power consumption make it ideal for OB applications\*\*. It also includes a unique optical power meter that indicates the status of the HFOC.

Both CCUs are of easy-to-maintain modular design; employ the same control panels, data cables and peripherals. Other common CCU features include;

- Dual HD TV format outputs. Switchable between 1080i (50/59.94) and 720p (50/59.94). (CU-HD1000)
- Simultaneous HDTV/ SDTV, digital and analog video outputs.
- 3 clean HD-SDI and SD-SDI outputs.
- Analog RGB or Y, B-Y, R-Y component outputs. (CU-HD1000)
- 4 auxiliary returns
- Dedicated teleprompter channel
- ARIB-type color bar output.
- 2 channel balanced analog Mic audio outputs or embedded. HD-SDI digital audio.
- Genlock with composite or tri-level sync.
- 2-tally (Red/Green) system.
- 2-channel, 2W/4W intercom system. RS-232C remote control.

\*RoHS stands for the "restriction on the use of certain hazardous substances in electrical and electronic equipment". It is a European Directive aiming to control the use of certain hazardous substances in the production of new electrical and Electronic equipment (EEE).

\*\* (See detailed specifications on the last page of this brochure)

### SU-1000 Setup Control Unit

The SU-1000 Setup Control Unit is used for the adjustment of camera parameters in a multi-camera production environment. This unit provides full control of the Z-HD5000 camera systems. Utilizing a new wide touch screen LCD panel that expands control functions. It is connected directly to each CCU in parallel fashion via serial data cable with a distance of up to 100 meters. 12 cameras can be directly controlled from the SU-1000. Camera control can be extended from 12 cameras up to 48 cameras(option).



Unique Optical Power Meter



### **CU-HD500**

**CU-HD1000** 



CU-HD1000 Rear Panel



CU-HD500 Rear Panel

The compact and lightweight SU-1000 features Color LCD indicators in the display section to easily identify and access the provided control parameters. The unit is sufficiently small and lightweight enough to be used in space deprived locations such as encountered on a broadcast OB Van

The SU-1000 has these primary functions:

- Selection of a single camera or groups of cameras to be controlled.
- On/Off control of all functions.
- Control of all variable data adjustments including Iris & Master black.
- Selection of storage and operation data files.
- Transfer of files and data between cameras or groups of cameras.
- Adjustment and file data (write/ read) from SD memory card
- Video output selection including external video switcher control (source or sink).

Ethernet connectivity and cabling



### **Remote Control Unit**

- The RU-1000VR / RU-1200JY / RU-1500JY Remote Control Unit is a new design of remote operation panels for the Hitachi Z-HD5000. Painstaking attention has been paid to making the most commonly used controls and functions directly and instantaneously accessible to the video control engineer. It is an ideal production tool that enhances any HD studio or field
- production. The RU-1500JY has all the functionality of the RU-1200JY, but with touchscreen panel operation and Ethernet connectivity and cabling.

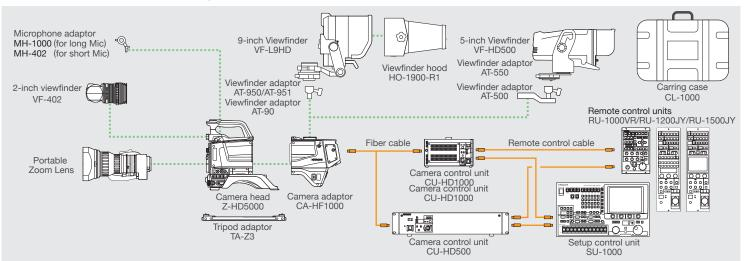
### Studio and **Field Production Viewfinders**

The Z-HD5000 camera system offers two choices for Studio or Field composition and color evaluation of the image are required. The production viewfinders. Model VF-L90HD is a color 9-inch TFT-LCD VF-HD500 model is a monochrome 5-inch CRT-type unit that is more screen designed for critical color viewing of the image. The LCD suited for Sports and OB applications where high-brightness and screen offers a wide viewing angle and fast transient response time for contrast are required. Both our Studio and Field production a lag-less, crisp image similar to a CRT-type screen. It is most suitable viewfinders can be outfitted with alternate mounts thereby decreasing the overall system cost. where precise



VF-L90HD Viewfinder/AT-951

### System configuration chart



### **Professional HD Camera System Z-HD5000**









## **SPECIFICATIONS**

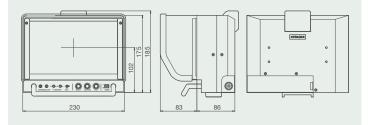
Z-HD5000 Camera Head		
Imaging Device	(3X - RGB) 2/3-inch, 16:9, 1M Pixel Super-Advanced,	
	micro-lens IT-CCD	
TV System	1,920(H) X 1,080(V) / 59.94i / 50i	
Optical system	F1.4 prism	
Optical Filters	1X manual filter wheel w/4 filter positions	
	Clear, Cross, 1/16ND, 1/64ND	
	ECC (Electronic Color Correction) with 5 settings	
	(3200K, 4300K, 5600K, 6300K, 8000K)	
Sensitivity	F10 @2000lx, 3200K, 89.9% reflectance	
Signal to Noise Ratio	58dB	
Horizontal resolution	>800 TVL (1080i)	
Registration	Negligible (excluding lens limitations)	
Lens mount	B4 bayonet-type	
Gain selection	L (low) -3, 0dB	
	M (medium) 0, +3, +6, +9, +12, +15, +18, +21dB	
	H (high) +3, +6, +9, +12, +15, +18, +21, +24dB	
Electronic Shutter	1/100, 1/250, 1/500, 1/1000, 1/2000 (59.94i)	
	1/60, 1/250, 1/500, 1/1000, 1/2000 (50i), AES, CC Frame	
Power consumption	Camera head 16 W Head only (without VF, lens)	
Dimensions	133 (W) x 191 (H) x 262 (D) mm	
Mass	2.2kg, 4.8lbs. Camera head	
Operating temperature	-10°C to +45°C, 14°F to 113°F	
Input & Output	1X BNC HD-SDI VF out (Character ON/OFF)	
	or HD-SDI RET out	
	4-pin Multi connector for remote control panel	
	20-pin Multi VF connector, 12-pin Multi LENS connector	
	3-pin XLR MIC-1 connector, SD Memory Card Slot	
SU-1000 Setup	Control Unit	
Input signal	VE (Video Engineer) Switch input : Contact closure	
Dimensions	385 (W) x 255 (D) x 65 (H) mm	
Power input	100/117/220/240VAC, 50/60Hz, auto-sensing	

Input signal	VE (Video Engineer) Switch input : Contact closure
Dimensions	385 (W) x 255 (D) x 65 (H) mm
Power input	100/117/220/240VAC, 50/60Hz, auto-sensing
Mass	4.1kg, 9lbs
Operational temperature	0°C to 40°C, 32°F to 104°F
Power consumption	Approx. 33VA
Interface	RJ-45 connector, 4-pin connector

9-inch viewfinder VF-L90HD		
Construction	1080i/720p field frequency= 50/59.94Hz	
Number of pixels	1280(H) x 768(V) normal scan (16:9)	
Color temperature	6500K	
Input Signals	Analogue Y/Pb/Pr/SYNC	
Functions	BRIGHT, CONTRAST, PEAKING knob VR power on/off, tally on/off, Marker on/off, (center marker, 4 : 3 marker, area marker)	
Internal tally	Red/Green	
Dimensions	230(W) x 185(H) x 86(D)	
Mass	1.6kg, 3.5lbs	
Attachment (Option)	AT-951(mass : 1.6kg, 3.5lbs AT-90(mass : 0.7kg, 1.54lbs)	

#### DIMENSIONS (VF-L9HD LCD Color Studio Viewfinder)

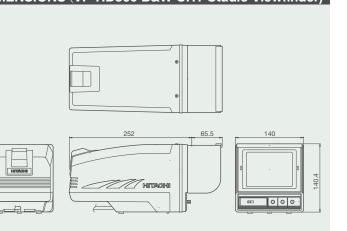




	er Camera Adaptor
CCU connector	1x-type HFOC female connector ( LEMO/Tajimi Type )
	SMPTE-304M-type
Video transmission system	Fully digital, bi-directional, 10-bit, 4 : 2 : 2 sampling, SMPTE-274M
Intercom	2x channel, 5-pin each XLR, channel selection, MIC on/off, volume
Program audio	2x, PGM audio level controls w/ Chnl1 & Chnl2 intercom mix
Teleprompter power output	1x 5-pin, 230VAC, 60W to 100W, external prompter Tally drive out ( depending on configuration accessories )
Microphones	Chnl1 & 2 Line or MIC level select (MENU), with phantom power on/off
Return/ Aux switcher	2-channel, 4-input remote AUX/VF video select connector ( RET control )
Video Inputs & Outputs	2x HD-SDI out, 1X SD analog teleprompter out shared with Genlock in
Other I/O	1x 29-pin ( for SA-1000 cable-less interface ) 1x 5-pin script lamp +12VDC (1.0A max) 1x 5-pin VF AUX return ( for use in cranes or extended Head/VF configurations ) 1x 4-pin XLR, 12VDC, power input
Mass	2.2kg, 4.8lbs.
Construction	Metal Die-cast chassis & mount 2-inch BW 16:9 CRT
	Diopter (CRT Focus Ring)
	VF angle rotation
	X-Y mechanical movement
Resolution	650 TV lines
Functions	BRIGHT, CONTRAST, PEAKING knob VR (front facing)
Internal tally	Red/Green
Tally switch	Tally switch OFF
	NORMAL
	HIGH
VF-HD500 B&W	CRT Studio Viewfinder
VF-HD500 B&W TV System	CRT Studio Viewfinder 50 or 60Hz, 1080i
	50 or 60Hz, 1080i High-impact plastic
TV System	50 or 60Hz, 1080i
TV System Construction	50 or 60Hz, 1080i High-impact plastic
TV System Construction CRT	50 or 60Hz, 1080i High-impact plastic 5-inch B&W 4 : 3 CRT with removable hood 2X, AT-500/ AT-550 750TVL
TV System Construction CRT Camera mounts	50 or 60Hz, 1080i High-impact plastic 5-inch B&W 4 : 3 CRT with removable hood 2X, AT-500/ AT-550 750TVL Bright, Contrast, Peaking, knobs VR front-facing
TV System Construction CRT Camera mounts Resolution	50 or 60Hz, 1080i High-impact plastic 5-inch B&W 4 : 3 CRT with removable hood 2X, AT-500/ AT-550 750TVL Bright, Contrast, Peaking, knobs VR front-facing Red/ Green, Front-facing high brightness lamp
TV System Construction CRT Camera mounts Resolution Functions	50 or 60Hz, 1080i High-impact plastic 5-inch B&W 4 : 3 CRT with removable hood 2X, AT-500/ AT-550 750TVL Bright, Contrast, Peaking, knobs VR front-facing

### DIMENSIONS (VF-HD500 B&W CRT Studio Viewfinder)


1.8kg, 4lbs 15W (approx.)

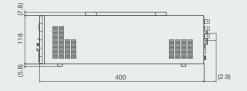


#### CU-HD1000-S8 Camera Control Unit

Genlock	1x BNC, B-BST 0.45Vp-p/75Ω (loop through)
	HDTV tri-level sync 0.60Vp-p/75Ω (loop through)
Digital Return 1/2/3/4	4x BNC, HD SDI or SD SDI
Analog Return 1/2	2x BNC, VS or VBS 1.0Vp-p/75Ω (loop through)
Prompt	1x BNC, VS or VBS 1.0Vp-p/75Ω (loop through)
Intercom (Headset)	5-pin XLR, -60dBm
Communication	1x D-sub 25-pin,Incom,Tally
Intercom	0dBm / 600Ωat 4Wire,0dbu or -15dbu/200Ωat 2Wire
PGM	0dBm / 600Ω
R/G TALLY	DC or contact supply
Output signals	
ENCR	3x BNC, VBS 1.0Vp-p/75Ω
R-Y or	1x BNC, NTSC : 0.7Vp-p, PAL : 0.525Vp-p/ 75Ω
R	VS 1.0Vp-p/ 75Ω (Selectable)
Y or	1x BNC, VS 1.0Vp-p/ 75Ω
G	1x BNC, VS 1.0Vp-p/ 75Ω (Selectable)
B-Y or	1x BNC, NTSC : 0.7Vp-p, PAL : 0.525Vp-p/ 75Ω
В	VS 1.0Vp-p/ 75Ω (Selectable)
Digital Out	3x BNC, HD-SDI (Embedded audio available)
	3x BNC, HD-SDI or SD-SDI selectable (Embedded audio available)
	HD-SDI or SD-SDI selectable PIX (Embedded audio available)
PIX (R,G,B,ENCR)	1x BNC, VS or VBS 1.0Vp-p/ 75Ω
WFM OUT (R,G,B,ENCR)	1x BNC, VS or VBS 1.0Vp-p/ 75Ω
MIC OUT 1	1x XLR, 3-pin, 0dBm/ 600Ω
MIC OUT 2	1x XLR, 3-pin, 0dBm/ 600Ω
Intercom ( headset )	1x XLR, 5-pin, 0dBu Max +15dB
Remote 1	1x 4-pin, 1.5Vp-p or 1x D-sub, 9-pin RS-232C (Switchable)
Remote 2	1x 4-pin, 1.5Vp-p
TALLY OUT	1x D-sub 9-pin
R/G Tally	Contact or Voltage selectable
WFM control	1x D-sub 15-pin WFM 0-7, 0/5V,
Power supply voltage	CU-HD1000J AC100V @ 50/60Hz
	CU-HD1000U AC117V @ 60Hz
	CU-HD1000E AC230V @ 50Hz
HFOC maximum cable distance	3,000 meters* (9,840 feet*) with CCU power*
Operating temperature	0°C to 40°C, 32°F to 104°F
Mass	8.5kg, 19.1lbs.
Power consumption	210W approx. (AC operation, including SK-HD1000,
	VF-402 and AUX POWER OUT 100VA)

### DIMENSIONS (CU-HD1000)





# Professional HD Camera System Z-HD5000

CU-HD500 Came	era Control Unit
Genlock	1x BNC, B-BST 0.45Vp-p/75Ω (loop through)
	HDTV tri-level sync 0.60Vp-p/75Ω (loop through)
Digital Return 1/2	1x BNC, HD SDI or SD SDI
Prompt	1x BNC, VS or VBS 1.0Vp-p/75Ω (loop through)
Intercom (Headset)	5-pin XLR, -60dBm
Communication	1xD-sub 25-pin,Incom,Tally
Intercom	0dBm / 600 $\Omega$ at 4Wire, 0dbu or -15dbu / 200 $\Omega$ at 2Wire
PGM	0dBm / 600Ω
R/G TALLY	Contact or DC supply
Digital Out	2x BNC, HD-SDI (Embedded audio available)
	4x BNC, HD-SDI or SD-SDI selectable (Embedded audio available)
	HD-SDI or SD-SDI selectable PIX (Embedded audio available)
MIC OUT 1	1x XLR, 3-pin, 0dBm/ 600Ω
MIC OUT 2	1x XLR, 3-pin, 0dBm/ 600Ω
Intercom ( headset )	1x XLR, 5-pin, 0dBu Max +15dB
Remote 1	1x 4-pin, 1.5Vp-p
Remote 2	1x 4-pin, 1.5Vp-p
MIC REMOTE	1x D-sub 15-pin MIC1.2 GAIN
TALLY OUT	1x D-sub 9-pin
(R/G Tally)	Contact 24V DC. 10mA
WFM control	1x D-sub 15-pin WFM 0-7, 0/5V
Power supply voltage	CU-HD500J AC100V @ 50/60Hz
	CU-HD500U AC117V @ 60Hz
	CU-HD500E AC230V @ 50Hz
HFOC maximum cable distance	3,000 meters* (9,840 feet*) with CCU power*
Operating temperature	0°C to 40°C, 32°F to 104°F
Mass	9kg, 15.4lbs
Power consumption	300W approx. (AC operation, including SK-HD1000,
	VF-402 and AUX POWER OUT 100VA)

\* The maximum length of the cable supplying power to the camera varies with the camera system configuration and with the type of optical fiber cable.

<b>~</b> Ъ	
Ó	
õ	

### DIMENSIONS (CU-HD500)

